

## UNIT 5. AROUND TOWN




### LESSON 1.1 : New words+ Listening ( SB page 38 )

### LESSON 1.2 : Grammar ( SB page 39 & WB page 26)

#### I. New words:

1. changing room (n) phòng thay đồ
2. customer (n) khách hàng  
→ custom (n) phong tục, thói quen
3. sales assistant (n) nhân viên bán hàng
4. clothes (n) quần áo
5. jeans (n) quần bò, quần jean
6. sweater (n) áo len dài tay
7. size (n) kích thước, cỡ
8. large (adj) lớn, rộng
9. extra large (adj) rất lớn
10. medium (adj) cỡ trung bình

#### II. Grammar:

1. Demonstratives: Đại từ chỉ định	Example
 We use this/that/these/those to show which things we are talking about. <ul style="list-style-type: none"><li>▪ <b>This/That:</b> for singular nouns</li><li>▪ <b>These/ Those:</b> for plural nouns</li><li>▪ <b>This/ These:</b> for things close to the speaker</li><li>▪ <b>That/Those:</b> for things further away</li></ul>	<ol style="list-style-type: none"><li>1. How much is <b>this T-shirt</b>?</li><li>2. Do you have <b>that shirt</b> in blue?</li><li>3. How much are <b>those shoes</b> over there?</li><li>4. Do you have <b>these socks</b> in green?</li></ol>
2. Object pronouns “ it” / “ them”	Example
 We use Object pronouns after a verb or a preposition.  We use it for singular nouns and them for plural nouns.	<ol style="list-style-type: none"><li>1. I like <b>this jacket</b>. Do you have <b>it</b> in blue?</li><li>2. I like <b>these pants</b>. Can I try <b>them</b> on?</li></ol>

### III. Conversation skill

+ Starting a conversation to offer help: To start a conversation to help someone you don't know, say:

- Hi, can I help you?
- Hello, do you need any help?

+ Note: **You can say:** Do you have this .... in medium? / ...in a medium?/ ...in a medium size?